

TENNESSEE DRUG CONTROL UPDATE

This report reflects significant trends, data, and major issues relating to drugs in the State of Tennessee.

Tennessee At-a-Glance:

• In 2007-2008, Tennessee ranked first among all states for past-year non-medical use of pain relievers among persons age 26 or older. Tennessee also was one of the top ten states for rates in other drug-use categories, including past-month use of illicit drugs other than marijuana among persons age 12 and older.

Source: National Survey on Drug Use and Health, 2007-2008

- The drug-induced death rate in Tennessee is higher than the national average. *Source*: Centers for Disease Control and Prevention, 2007
- Approximately 8 percent of Tennessee residents reported past-month use of illicit drugs; the national average was 8 percent.

Drug Use Trends in Tennessee

Drug Use in Tennessee: The National Survey on Drug Use and Health (NSDUH) provides national and state-level data on the use of tobacco, alcohol, illicit drugs (including non-medical use of prescription drugs) and mental health in the United States. In the most recent Survey, 8.22 percent of Tennessee residents reported using illicit drugs in the past month. The national average was 8.02 percent. Additionally, 4.27 percent of Tennessee residents reported using an illicit drug other than marijuana in the past month (the national average was 3.58 percent).

Source: Substance Abuse and Mental Health Services Administration - State Estimates of Substance Use from the 2007–2008 National Survey on Drug Use and Health: http://oas.samhsa.gov/2k8state/Cover.pdf

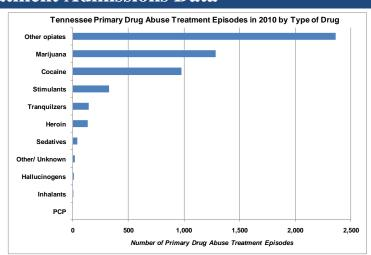
Drug-Induced Deaths: As a direct consequence of drug use, 1,035 persons died in Tennessee in 2007. This is compared to the number of persons in Tennessee who died from motor vehicle accidents (1,303) and firearms (924) in the same year. Tennessee drug-induced deaths (16.8 per 100,000 population) exceeded the national rate (12.7 per 100,000). *Source*: Centers for Disease Control and Prevention - National Vital Statistics Reports Volume 58, Number 19 for 2007: http://www.cdc.gov/nchs/data/nvsr/nvsr58/nvsr58_19.pdf

Substance Abuse Treatment Admissions Data

Tennessee primary treatment

admissions: The graph at right depicts substance abuse primary treatment admissions in Tennessee in 2010. The data show that opiates, primarily prescription drugs, are the most commonly cited drugs among primary drug treatment admissions in the state.

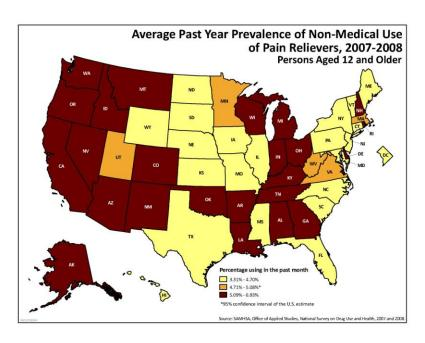
Source: Treatment Episode Data Set, Substance Abuse and Mental Health Services Administration: http://oas.samhsa.gov/dasis.htm



Prescription Drug Abuse

ONDCP's Efforts to Combat Prescription Drug Abuse

Prescription drug abuse is the fastest-growing drug problem in the Nation. The Administration's Prescription Drug Abuse Prevention Plan, entitled, "Epidemic: **Responding to America's Prescription** Drug Abuse Crisis," provides a national framework for reducing prescription drug diversion and abuse by supporting the expansion of state-based prescription drug monitoring programs; recommending secure, more convenient, and environmentally responsible disposal methods to remove expired, unused, or unneeded medications from the home; supporting education for patients and healthcare providers; and reducing the prevalence of pill mills and doctor shopping through enforcement efforts.



State-Level Action: Prescription Drug Monitoring Programs (PDMPs)

PDMPs track controlled substances prescribed by authorized practitioners and dispensed by pharmacies. PDMPs serve a number of functions, including assisting in patient care, providing early warning signs of drug epidemics, and detecting drug diversion and insurance fraud. Thirty-five states have operational PDMP programs established by state legislation and funded by a combination of state and Federal funds. An additional 13 states have a prescription drug monitoring program authorized, but not yet operational. Adequate resourcing, increasing the number of states with operational PDMPs, and development of state-to-state information-sharing systems would significantly help reduce prescription drug diversion and abuse.

Tennessee's operating PDMP, the **Tennessee Controlled Substances Monitoring Program**, provides access to patient-specific prescription data on all dispensed controlled substances (schedules II-IV) to licensed healthcare practitioners in order to "supplement a patients evaluation, to confirm a patient's drug history, or document compliance with a therapeutic regimen."

Source: http://www.tnrxsafety.org/pdf/CSMD_Fact_Sheet.pdf.

State-Level Action: Drug Take-Back Programs

A comprehensive plan to address prescription drug abuse must include proper disposal of unused, unneeded, or expired medications. Providing individuals with a secure and convenient way to dispose of controlled substances will help prevent diversion and abuse of these substances and demonstrate sound environmental stewardship. Federal rulemaking is underway and will further enhance the viability and scope of state and community take-back programs. In the meantime, states are encouraged to work with the DEA to conduct additional take-back events and educate the public about safe and effective drug return and disposal.

Drugged Driving

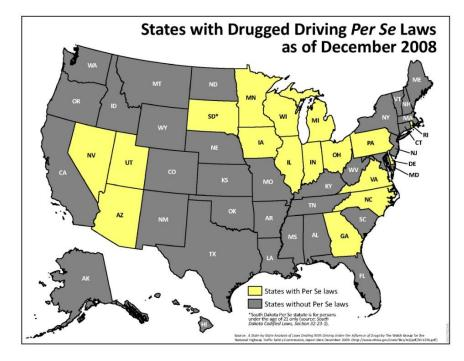
ONDCP Action on Drugged Driving

In 2007, the National Highway Traffic Safety Administration (NHTSA) found that one in eight weekend, nighttime drivers tested positive for illicit drugs. According to recent Fatal Accident Reporting System (FARS) data, one in three motor vehicle fatalities (33 percent) with known drug test results tested positive for drugs in 2009. Recognizing this growing problem, ONDCP is working to raise awareness of the dangers of drugged driving, provide increased training to law enforcement in identifying drugged drivers, and encourage states to consider *Per Se* laws to facilitate effective enforcement and prosecution of those who drive with drugs in their systems.

State-Level Action: Enacting Per Se Standards for Impairment

Although all 50 states have laws against drugged driving, law enforcement often lacks adequate tools to enforce and prosecute drugged driving. ONDCP encourages states to develop and implement *Per Se* standards for impairment that make it illegal to drive a vehicle after taking illegal drugs. This is the same standard used successfully for 12 million commercial drivers in the United States over the past two decades. *Per Se* standards have been adopted in 17 states.

Tennessee does not currently have a Per Se standard, but Tennessee State law (§ 55-10-401) forbids "any person



to drive or to be in physical control of any automobile or other motor driven vehicle... while: (1) Under the influence of any intoxicant, marijuana, narcotic drug, or drug producing stimulating effects in the central nervous system." Arrest is required before blood or urine test is administered. Legal entitlement to use the prohibited drug (or prescribed medication) is not a defense to a charge under one of these statutes.

Source: A State-by-State Analysis of Laws Dealing With Driving Under the Influence of Drugs, by the Walsh Group for the National Highway Traffic Safety Administration, December 2009.

ONDCP Support for Community-Based Prevention

The Drug Free Communities (DFC) Program

Recognizing that local problems require local solutions, Drug Free Communities (DFC) organizations mobilize communities to prevent youth drug use by creating local data-driven strategies to reduce drug use in the community. ONDCP works to foster the growth of new coalitions and support existing coalitions through the DFC grants. In FY 2011, the following Tennessee coalitions received grants from ONDCP:

- Anderson County Allies for Substance Abuse Prevention
- Blount County Substance Abuse Prevention Action Team
- Boys & Girls Club of Cleveland
- Coffee County Anti-Drug Coalition
- Community Anti-Drug Coalition of Jackson County, Tennessee

- Community Anti-Drug Coalition of Rutherford County
- Franklin County Prevention Coalition
- Houston County Drug Alliance, Inc.
- Monroe County Alcohol and Drug Task Force
- Roane County Anti-Drug Coalition, Inc.

- Scott County Coalition-STAND
- Washington County Anti-Drug Coalition

Source: Office of National Drug Control Policy http://www.ondcp.gov/dfc/grantee map.html

National Anti-Drug Media Campaign

ONDCP's National Youth Anti-Drug Media Campaign provides consistent and credible messages (including in Native American and Alaska Native communities) to young people about drug use and its consequences. *Above the Influence*, a major component of the Campaign, informs and inspires youth to reject illicit drugs and drinking via a mix of national and local advertising vehicles. The Campaign, in close partnership with local community-based, youth-serving organizations, also conducts teen-targeted *Above the Influence* activities to assist local groups with youth drug prevention work in their respective communities.

ONDCP High Intensity Drug Trafficking Area (HIDTA) County Info

The High Intensity Drug Trafficking Areas (HIDTA) program enhances and coordinates drug control efforts among local, state, and Federal law enforcement agencies. In designated HIDTA counties, the program provides agencies with coordination, equipment, technology, and additional resources to combat drug trafficking and its harmful consequences in critical regions of the United States.

HIDTA Counties in Tennessee

Gulf Coast HIDTA: Shelby County.

• The Gulf Coast HIDTA is in the process of implementing a five-state regional license plate reader (LPR) data storage project which will aggregate LPR data for participating law enforcement agencies. This will result in cost savings to participating agencies and increased information sharing.

Appalachia HIDTA: Macon, Jackson, Putnam, White, Bledsoe, Grundy, Sequatchie, Franklin, Marion, Hamilton, Rhea, Roane, Cumberland, Overton, Clay, Pickett, Fentress, Scott, Campbell, Claiborne, Grainger, Knox, Sevier, Cocke, Jefferson, Hawkins, Sevier, Hamblen, Greene, Unicoi, and Washington counties.

- The Appalachia HIDTA supports six intelligence-led, multi-agency task forces in Tennessee whose
 mission is to dismantle and disrupt drug trafficking organizations operating within the designated
 HIDTA counties.
 - o DEA South Tennessee Task Force (STTF): focuses on reducing the trafficking of illegal drugs in the South Tennessee HIDTA counties.
 - o DEA Upper East Tennessee Task Force (UETTF): focuses on dismantling and disrupting drug trafficking organizations, with a particular emphasis on East Tennessee HIDTA counties.
 - Rocky Top DEA Task Force (RTTF): targets significant organizations or individuals involved in trafficking cocaine, crack cocaine, methamphetamine, and pharmaceuticals, and marijuana grows.
 - Rocky Top FBI Task Force (RTTF): focuses on criminal enterprises involved in international, regional, and significant local drug trafficking activity.
 - o *TBI Middle Tennessee Task Force (MTTF):* targets the most significant drug trafficking organizations operating in middle Tennessee.
 - o *Domestic Highway Enforcement Interdiction Plus:* promotes collaborative, intelligence-led, unbiased policing in coordinated and mutually supportive multi-jurisdictional law enforcement efforts on the state's major highways.

Federal Grant Awards Available to Reduce Drug Use in the State of Tennessee

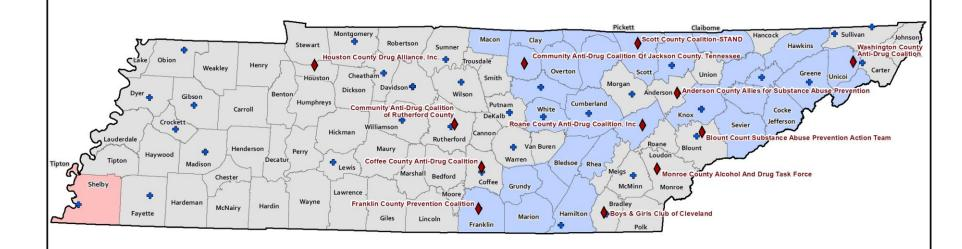
The Federal Government awards competitive grants to help states in their efforts to reduce drug use and its harmful consequences. In FY 2010, direct support was provided to state and local governments, schools, and law enforcement organizations in your state for this purpose. Some Federal grant programs are dedicated to reducing drug use and its harmful consequences while others can be used for reducing drug use or for other purposes. In FY 2010, your State received support under the grant programs shown below.

2010
5,726,081
424,074
374,832
3,443,657
1,483,518
1,103,310
13,044,520
1,167,000
1,478,333
10,399,187
1,170,836
1,170,836
1,329,276
1,329,276
300,000
300,000
10,934,205
5,006,236
5,927,969
42,956,454
29,850,946
898,000
12,207,508
12,207,308
2 221 1/16
3,321,446
3,321,446 113,879
113,879
113,679
26.760.452
26,768,152
468,947
2,525,000
250,000
579,281
12,431,327
356,400
360,000
896,000
362,736
626,546
82,365
6,687,390
542,160
600,000
(28,458
(28,458
1,575,000
1,575,000

Note: Report as of 11/30/2010. FY 2009 includes additional grant awards under the Recovery Act. The Federal, State and Local Shares of Medicaid and the Federal Medicare Programs are not included above. File updated 06/07/2011.

Office of National Drug Control Policy Programs in Tennessee with Drug Court Locations





- Drug Free Communities program grantees
- Drug Court locations
- Appalachia HIDTA counties
- Gulf Coast HIDTA counties
- County Boundaries

Source: National Drug Court Institute and ONDCP, September 2011